#### Custom Garage Door



- Considering Decorative Hardware for Visual Appeal Considering Decorative Hardware for Visual Appeal Evaluating Window Inserts to Increase Light Exploring Color Matching Options for Unique Exteriors Understanding Methods for Personalizing Door Panels Identifying Materials that Complement Architectural Themes Balancing Function and Form in Customized Designs Approaches to Incorporating Artistic Elements in Door Surfaces Observing Trends in Personalized Garage Door Styles Selecting Subtle Accents to Enhance Appearance Assessing Long Term Impact of Design Modifications Steps for Coordinating Garage Doors with Surrounding Landscaping Recognizing the Value of Expert Guidance in Aesthetic Decisions
- Identifying Factors that Influence Garage Door Pricing Identifying Factors that Influence Garage Door Pricing Considering Seasonal Adjustments to Service Rates Approaches to Evaluating Value in Upgrades Understanding the Effect of Material Costs on Price Recognizing Limitations of Basic Service Packages Options for Structured Payment Plans Practical Methods for Managing Installation Expenses Observing Trends in Market Pricing and Demand Evaluating Trade Offs Between Quality and Cost Checking for Additional Fees in Service Agreements Suggesting Questions to Ask About Pricing Structures Understanding the Role of Payment Methods in Convenience



• About Us

The modern world is increasingly characterized by a desire for personalization. From tailored clothing to custom-built homes, the demand for products that reflect individual tastes and needs is on the rise. In this context, customized door panels have emerged as a unique intersection of design, functionality, and personal expression. Understanding the methods for personalizing door panels not only brings aesthetic pleasure but also enhances the practical utility of these everyday structures.

Custom-designed garage doors allow homeowners to express their style **garage door repair cost** CHI overhead doors.

Customized door panels offer a canvas where creativity meets craftsmanship. The importance of such personalization lies in its ability to transform a mere functional element into an integral part of interior design. A thoughtfully customized door panel can set the tone for an entire room or building, providing a cohesive aesthetic that complements other architectural features. Whether through color schemes, materials, or intricate designs, personalized doors can reflect the personality and style preferences of their owners.

Beyond aesthetics, personalized door panels can also cater to specific functional needs. For instance, in environments where soundproofing is critical-such as recording studios or home offices-customized doors can incorporate specialized materials that effectively block noise. Similarly, in regions prone to extreme weather conditions, doors can be designed with insulation properties tailored to improve energy efficiency. These examples underscore how customization extends beyond visual appeal to address practical considerations that standard door panels may not meet.

The process of customizing door panels involves several methods that blend traditional craftsmanship with modern technology. One popular approach is using computer-aided design (CAD) software to create precise sketches before manufacturing begins. This method allows for meticulous planning and adjustments according to client specifications, ensuring that every detail aligns with their vision.

Additionally, advances in manufacturing technologies like CNC machining and 3D printing have opened up new possibilities for customization. These techniques enable intricate designs that were previously difficult or impossible to achieve by hand alone. For those who prefer more organic finishes, traditional woodworking skills remain invaluable in crafting unique textures and patterns from natural materials. Furthermore, collaboration between designers and clients plays a crucial role in personalizing door panels effectively. Open communication ensures that both aesthetic desires and functional requirements are understood and met throughout the design process. This collaborative approach often results in innovative solutions that might not emerge from standardized production methods.

In conclusion, the importance of customized door panels lies in their ability to merge artistic expression with practical functionality while catering to individual preferences. Through various methods-from advanced technological tools to time-honored craftsmanship-these personalized elements enhance both residential and commercial spaces alike. As society continues its shift towards valuing bespoke experiences across all aspects of life, customized door panels stand as a testament to the enduring appeal of personalized design solutions.

## Types of Decorative Hardware for Garage Doors —

- Discuss the role of decorative hardware in enhancing the visual appeal of garage doors.
- Types of Decorative Hardware for Garage Doors
- Explore different styles and materials, such as handles, hinges, and clavos.
- Choosing the Right Style for Your Home
- Consider architectural styles and how they influence hardware selection.
- Material Considerations for Durability and Aesthetics
- <u>Review popular materials like wrought iron, stainless steel, and</u> aluminum.

Personalization in home design has become an increasingly popular trend, driven by the desire for spaces that reflect individual tastes and lifestyles. Among the many elements available for personalization, door panels offer a unique canvas for expression. The term "Material Options for Personalized Door Panels" encompasses a wide range of possibilities that allow homeowners to infuse their personal style into the very fabric of their living spaces.

When considering methods for personalizing door panels, material choice is paramount. The selection of materials not only affects the aesthetic outcome but also impacts durability, maintenance, and functionality. Wood remains a classic choice due to its versatility and timeless appeal. Different species such as oak, walnut, or cherry can impart warmth and character to a door panel. Moreover, wood can be easily carved or stained to achieve a variety of looks-ranging from rustic charm to sleek modernism.

For those seeking contemporary flair, metal options like aluminum or stainless steel offer sleekness and sophistication. These materials are especially popular in industrial designs where clean lines and metallic finishes complement other architectural elements. Metal door panels can also be powder-coated in different colors, providing an additional layer of customization.

Glass is another compelling option for those who value light and transparency in their spaces. Frosted or etched glass provides privacy while still allowing light to filter through-a perfect balance for both interior and exterior doors. Stained glass offers vibrant color palettes that can serve as focal points within a home's design scheme.

Composite materials have gained traction recently due to their environmental benefits and durability. Made from recycled materials or engineered blends like fiberglass, these options often mimic the appearance of natural substances like wood or stone but require less upkeep. They are particularly well-suited for exterior applications where exposure to the elements is a concern.

In addition to traditional materials, emerging technologies have introduced innovative options such as 3D-printed panels or smart surfaces with integrated technology features like adjustable opacity or built-in lighting systems. These cutting-edge solutions open up new dimensions for personalization that were previously unimaginable.

Ultimately, personalizing door panels through material choice is about more than just aesthetics-it's about creating an environment that resonates with one's identity and lifestyle preferences. Whether opting for the enduring beauty of wood, the modern edge of metal, the elegance of glass, or experimenting with avant-garde composites and technologies-the possibilities are boundless.

In conclusion, understanding the diverse material options available allows homeowners to make informed decisions that align with both functional needs and stylistic desires when

personalizing their door panels. This thoughtful approach transforms ordinary doors into personalized statements-reflecting individuality at every threshold crossed within the home.

#### Our Podcast:


garage door openner repair

#### **Social Media About us:**

emergency garage door repair

#### How to reach us:

24 hour garage door repair



| Posted | by | on |
|--------|----|----|
|--------|----|----|

Posted by on

# Explore different styles and materials, such as handles, hinges, and clavos.

In the world of interior design, the concept of personalizing door panels may seem like a simple task, yet it holds the power to transform an entire space. The art of creating unique aesthetic appeal through door panel design is more than just a trend; it is an exploration of individual expression and creativity. Understanding the methods for personalizing these often-overlooked elements can lead to a profound impact on the overall ambiance of a home or workspace.

To begin with, one must consider the material as the foundation of any design technique. Wood remains a timeless choice due to its versatility and warmth. However, experimenting with alternative materials such as metal, glass, or even fabric can introduce an unexpected twist that catches the eye. Each material offers its own set of properties that contribute to both texture and tone, setting the stage for further personalization. Color plays a pivotal role in personalizing door panels. It serves as a direct reflection of one's personality and style preferences. Bold colors can make a striking statement, while softer hues might suggest tranquility and elegance. Beyond paint, finishes such as staining or varnishing can enhance natural textures or create new ones altogether. Layering techniques like distressing or antiquing add depth and character, offering doors that tell their own stories.

Engraving and carving are traditional techniques that have stood the test of time in adding intricate details to door panels. These methods require skilled craftsmanship but result in doors that are truly one-of-a-kind artworks. From floral patterns to geometric designs, engravings offer endless possibilities for customization based on personal tastes or cultural influences.


For those inclined towards modern aesthetics, technology provides innovative solutions through laser cutting or CNC machining. These advanced techniques allow for precision and complexity in patterns previously unimaginable with traditional hand tools. Digital designs can be effortlessly replicated across multiple surfaces while still maintaining uniqueness through parameter adjustments.

Incorporating decorative elements such as hardware also allows for personalization without altering the core structure of door panels themselves. Handles made from unusual materials like recycled glass or sculptural metals serve not just functional purposes but become focal points in their own right.

Moreover, mixed media approaches open avenues for creative expression by combining different design techniques into cohesive compositions-think frosted glass inserts within wooden frames adorned by metallic accents-all culminating into personalized masterpieces reflective both functionally and artistically.

Finally-and perhaps most importantly-the process involves understanding who will interact with these spaces daily: What resonates emotionally? What inspires them visually? Personalization isn't merely about aesthetic decisions; it's about crafting experiences tailored uniquely toward inhabitants' lives through thoughtful consideration at every step along this journey toward artistic fulfillment via personalized door panel designs.

Thus emerges an exciting realm where imagination meets innovation-a domain where each decision translates into tangible expressions capable not only beautifying environments but enriching living experiences therein too!



## Choosing the Right Style for Your Home

In the realm of interior design and architectural innovation, the concept of personalizing door panels has gained substantial traction. This customization not only enhances aesthetic appeal but also contributes to energy efficiency, a crucial consideration in today's environmentally conscious world. Understanding how insulation and energy efficiency intersect with

personalized door panel designs can lead to smarter choices that benefit both homeowners and the environment.

The primary focus when discussing energy efficiency in door panels is insulation. Insulation serves as a barrier against heat loss in winter and heat gain in summer, which is vital for maintaining a comfortable indoor environment. By minimizing temperature fluctuations, well-insulated doors can reduce the need for excessive heating or cooling, thereby lowering energy consumption and utility bills.

When personalizing door panels, selecting materials that offer superior insulating properties can significantly impact their overall energy efficiency. For instance, materials such as fiberglass or composite wood are known for their excellent thermal performance. These materials help prevent air leakage, keeping indoor temperatures stable regardless of external weather conditions.

Moreover, the design aspects of personalized door panels can also contribute to insulation effectiveness. Incorporating features such as double glazing or adding weatherstripping around the edges can further enhance a door's ability to conserve energy. Double-glazed doors consist of two layers of glass with an air or gas-filled space between them, providing additional thermal resistance compared to single-glazed options.

Personalization does not only pertain to material and structural modifications; it also involves aesthetic enhancements that do not compromise functionality. Door panels can be customized with decorative elements like engravings or coatings while ensuring these additions do not hinder insulating capabilities. Advanced technologies now allow for artistic expressions on energy-efficient surfaces without sacrificing performance.

Furthermore, integrating smart technology into door designs offers another dimension of personalization aligned with energy-saving goals. Automated doors equipped with sensors can control openings based on occupancy or time settings, preventing unnecessary heat exchange between indoor and outdoor environments.

Understanding methods for personalizing door panels through the lens of insulation and energy efficiency reveals a confluence where practicality meets creativity. Homeowners are empowered to make informed decisions that reflect their style preferences while contributing positively to their home's sustainability profile. In conclusion, as we continue embracing personalized solutions in home design, it is imperative to consider how these choices affect our environmental footprint and resource consumption levels. Personalizing door panels should go beyond mere visual appeal; it should encapsulate a commitment towards achieving energy-efficient living spaces that harmonize beauty with responsibility-a testament to modern innovation meeting ecological mindfulness head-on.

## Consider architectural styles and how they influence hardware selection.

In today's rapidly advancing technological landscape, the concept of smart garage doors has evolved from a luxury to a practical necessity for many homeowners. These intelligent systems offer more than just convenience; they redefine home security and enhance lifestyle efficiency. A key aspect of this evolution is the ability to personalize door panels, blending technology with aesthetics to meet individual tastes and functional needs.

The integration of technology into garage door systems has opened new avenues for customization, allowing homeowners to tailor their garage doors not only in terms of functionality but also in design. This personalization begins with the selection of materials. Modern technology enables the use of diverse materials - such as metal alloys, composite wood panels, or reinforced glass - each offering unique aesthetic and durable properties. For instance, smart sensors embedded within these materials can adjust opacity or color based on environmental conditions or personal preference.


Beyond material choice, technological integrations allow for enhanced personalization through smart control systems. These systems often incorporate artificial intelligence and machine learning algorithms that observe user behavior over time. By analyzing patterns - when the door is typically opened or closed, preferred temperature settings inside the garage, or even recurring visitor access - these systems can automate operations to suit individual lifestyles seamlessly.

Moreover, advancements in Internet of Things (IoT) connectivity make it possible for homeowners to integrate their garage door system with other smart home devices. Imagine a scenario where your smart thermostat communicates with your garage door sensors, automatically adjusting indoor temperatures when the garage door is opened during hot afternoons or cold nights. Such integrations lead not only to energy savings but also bolster personalized comfort.

Furthermore, aesthetic personalization goes beyond traditional paint colors and finishes; it delves into digital customizations enabled by technology. Some modern smart garage doors come equipped with LED paneling that can display various designs or messages programmed via smartphone apps. Homeowners can change these displays seasonally or even daily according to mood or occasion - creating an ever-evolving facade that reflects their personality.

Smart technologies also facilitate advanced security features tailored specifically for individual needs. Biometric recognition systems ensure only authorized entry while providing seamless access without the need for keys or codes. Personalized notifications alert homeowners instantly if unusual activity is detected around their garage area.

In conclusion, technological integrations have revolutionized how we perceive and utilize our garages today by making them smarter and more adaptable than ever before. Through innovative methods like material customization, AI-driven automation, IoT connectivity enhancements, digital aesthetics upgrades alongside robust security measures - personalizing door panels transforms mere utility spaces into extensions of our homes' character and charm while meeting specific user requirements efficiently. As technology continues its relentless march forward fostering creativity alongside functionality will remain crucial in shaping future trends within this exciting domain of smart living solutions.



### Material Considerations for Durability and Aesthetics

When considering the personalization of door panels, a key aspect that emerges is the cost implications and budgeting involved in such customization. In an age where individual preferences are increasingly shaping market trends, customizing products to meet specific consumer needs has become more than just a luxury; it's now an expectation. However, understanding the financial aspects of this process is crucial for both manufacturers and consumers alike.

Cost implications in customizing door panels can vary significantly based on several factors. Firstly, the choice of materials plays a pivotal role. High-end materials like exotic woods or bespoke metals will invariably lead to higher costs compared to standard options like composite or MDF. Additionally, incorporating advanced technologies such as smart panels with integrated lighting or touch controls further elevates expenses due to the complexity involved in manufacturing and integrating these features.

Another critical factor influencing cost is the level of customization desired. Simple aesthetic changes such as color or texture may incur minimal additional costs. In contrast, structural alterations that require re-engineering parts of the panel can be substantially more expensive due to increased labor and design work. This highlights the importance for consumers to prioritize their customization choices based on budget constraints.

From a manufacturer's perspective, economies of scale play a significant role in determining overall costs. Producing large batches of standardized panels typically results in lower per-unit costs compared to custom orders which might involve smaller runs and more intricate production processes. Therefore, manufacturers must carefully assess demand forecasts and production capabilities when offering personalized options.

Budgeting for customization involves a strategic approach where both producers and consumers need clarity on potential expenditures. Manufacturers should provide transparent pricing models that outline how different customization options impact overall costs, enabling consumers to make informed decisions tailored to their budgetary limits.

Consumers also benefit from setting clear budgets before embarking on customization projects. By doing so, they can explore various options within their financial means without compromising on key features that enhance functionality or aesthetics according to personal taste.

Furthermore, long-term financial planning should not be overlooked when budgeting for customized door panels. While initial costs may be higher than opting for off-the-shelf solutions, personalized panels often offer greater satisfaction and longevity due to their alignment with user preferences-potentially resulting in savings over time through reduced replacement rates.

In conclusion, while customizing door panels presents substantial cost implications, effective budgeting strategies can help mitigate financial challenges associated with personalization efforts. By understanding material choices' impact on pricing structures alongside considerations around design complexity and production scale efficiencies among others; stakeholders at all levels-from manufacturers right down through end-users-can navigate this dynamic landscape successfully whilst achieving desired outcomes aligned closely within specified fiscal parameters.

## Review popular materials like wrought iron, stainless steel, and aluminum.

Personalizing door panels is an art that blends creativity with functionality, transforming standard entrances into personalized statements of style. Whether you're opting for custom designs, unique materials, or innovative technologies, these panels not only enhance aesthetic appeal but also reflect the personal tastes and preferences of their owners. However, to ensure that these personalized door panels endure the test of time and maintain their appealing presence, proper maintenance is crucial.

Understanding the methods for personalizing door panels begins with recognizing the diverse options available. Materials such as wood, glass, metal, or composite each offer distinct possibilities for customization. Wood can be carved and stained in myriad ways to reflect traditional elegance or modern minimalism. Glass allows for artistic expressions through etching or staining techniques that play with light and color. Metal offers industrial strength coupled with sleek finishes that can be tailored to suit contemporary tastes. Composite materials bring versatility in design while often being more resilient against environmental factors.

Once a panel has been personalized to match one's desired aesthetic and functional needs, maintaining its longevity becomes paramount. Firstly, regular cleaning is essential regardless of material choice. For wooden panels, dusting and polishing help preserve their natural luster; avoiding excessive moisture is key to preventing warping or rot. Glass panels require gentle cleaning solutions that avoid abrasive components which could scratch or dull their surface over time. Metal panels benefit from anti-corrosion treatments and should be checked periodically for signs of rust or wear.

In addition to routine cleaning, protective measures are crucial in prolonging the life of personalized door panels. Sealing wooden doors helps shield them from humidity and temperature fluctuations while applying UV-resistant finishes prevents fading from sun exposure on both wood and painted surfaces. For glass elements, using protective films can safeguard against accidental cracks or shattering.

Environmental factors also play a significant role in determining maintenance strategies for personalized door panels. Exposure to harsh weather conditions necessitates more frequent inspections and interventions than installations in sheltered areas. In such cases, investing in high-quality weather stripping can provide an additional defense against drafts and water ingress which may damage both the panel itself and its surrounding frame.

Furthermore, hardware components such as hinges and handles should not be overlooked when considering maintenance practices for longevity. These integral parts require lubrication to function smoothly without grinding noises that indicate friction damage over time.

In conclusion, understanding methods for personalizing door panels involves a commitment not just to their initial design but also to their ongoing care and preservation. By employing appropriate cleaning techniques tailored specifically towards each material type alongside proactive protective measures against environmental challenges-homeowners can enjoy beautiful customized entryways that stand strong through years of use while continually reflecting individual styles within changing trends around them.

#### About romeoville, IL

#### Redirect to:

• Romeoville, Illinois

This page is a redirect. The following categories are used to track and monitor this redirect:

• From a US postal abbreviation: This is a redirect from a US postal abbreviation to its associated municipality.

When appropriate, protection levels are automatically sensed, described and categorized.

#### About Overhead Door Company of Joliet

#### **Photo**

Image not found or type unknown **Photo** 

Image not found or type unknown **Photo** 

Image not found or type unknown **Photo** 

Image not found or type unknown **Photo** 

Image not found or type unknown **Photo** 

Image not found or type unknown **Photo** 

Image not found or type unknown **Photo** 

Image not found or type unknown

Image not found or type unknown

#### Things To Do in Will County

Photo

Image not found or type unknown

#### **Des Plaines River viewing point**

5 (1)

Photo

Image not found or type unknown

#### Gemini Giant

3.5 (27)

Photo

Isle A La Cache Museum Pavilion

5 (1)

Photo

Image not found or type unknown

#### Lockport Prairie Nature Preserve

4.6 (155)

Photo

Image not found or type unknown

#### **Knoch Knolls Nature Center**

4.8 (541)

Photo

Will County Historical Museum and Research Center

4.6 (23)

Photo

Image not found or type unknown

Fox Museum

4.6 (22)

**Driving Directions in Will County** 

Driving Directions From Clarion Hotel & Convention Center Joliet to Overhead Door Company of Joliet

Driving Directions From The Haley Mansion to Overhead Door Company of Joliet

Driving Directions From AI's Steak House Restaurant to Overhead Door Company of Joliet

Driving Directions From Golden Corral Buffet & Grill to Overhead Door Company of Joliet

Driving Directions From Honorable Robert Brumund to Overhead Door Company of Joliet

Driving Directions From Honorable Thomas A Dunn to Overhead Door Company of Joliet

https://www.google.com/maps/dir/Honorable+Bennett+Braun/Overhead+Door+Comp 88.0822783,14z/data=!3m1!4b1!4m14!4m13!1m5!1m1!1sChIJ4ykaz7dmDogRD02ZYA4 88.0822783!2d41.5244092!1m5!1m1!1sChIJLWV\_oV9hDogRGyjUaaoTEjk!2m2!1d-88.106331!2d41.5069115!3e0

https://www.google.com/maps/dir/Honorable+Robert+P+Livas/Overhead+Door+Com/ 88.0822783,14z/data=!3m1!4b1!4m14!4m13!1m5!1m1!1sChIJ4ykaz7dmDogR3H9EsVs 88.0822783!2d41.5244092!1m5!1m1!1sChIJLWV\_oV9hDogRGyjUaaoTEjk!2m2!1d-88.106331!2d41.5069115!3e2

https://www.google.com/maps/dir/Honorable+Thomas+A+Dunn/Overhead+Door+Cor 88.0822783,14z/data=!3m1!4b1!4m14!4m13!1m5!1m1!1sChIJ4ykaz7dmDogRdBGfYGr 88.0822783!2d41.5244092!1m5!1m1!1sChIJLWV\_oV9hDogRGyjUaaoTEjk!2m2!1d-88.106331!2d41.5069115!3e1

https://www.google.com/maps/dir/Joliet+West+High+School/Overhead+Door+Compa 88.1259821,14z/data=!3m1!4b1!4m14!4m13!1m5!1m1!1sChIJMQCe7QthDogRpEY4\_00 88.1259821!2d41.5285745!1m5!1m1!1sChIJLWV\_oV9hDogRGyjUaaoTEjk!2m2!1d-88.106331!2d41.5069115!3e3

https://www.google.com/maps/dir/The+Haley+Mansion/Overhead+Door+Company+o 88.0916596,14z/data=!3m1!4b1!4m14!4m13!1m5!1m1!1sChIJrrdFkthDogRLc6io\_9nPSI!2m2!1d-88.0916596!2d41.5223571!1m5!1m1!1sChIJLWV\_oV9hDogRGyjUaaoTEjk!2m2!1d-88.106331!2d41.5069115!3e0

https://www.google.com/maps/dir/Golden+Corral+Buffet+%26+Grill/Overhead+Door+ 88.131781,14z/data=!3m1!4b1!4m14!4m13!1m5!1m1!1sChIJxxURXp5hDogRpCrLzROI 88.131781!2d41.5218954!1m5!1m1!1sChIJLWV\_oV9hDogRGyjUaaoTEjk!2m2!1d-88.106331!2d41.5069115!3e2

#### https://www.google.com/maps/dir/Will+County+Law+Library/Overhead+Door+Compa 88.0843686,14z/data=!3m1!4b1!4m14!4m13!1m5!1m1!1sChIJ4ykaz7dmDogR54h2pBwls8!2m2!1d-88.0843686!2d41.5249227!1m5!1m1!1sChIJLWV\_oV9hDogRGyjUaaoTEjk!2m2!1d-88.106331!2d41.5069115!3e1

Driving Directions From Joliet Iron Works Park to Overhead Door Company of Joliet

Driving Directions From Blues Brothers Copmobile to Overhead Door Company of Joliet

Driving Directions From Illinois State Museum-Lockport Gallery to Overhead Door Company of Joliet

Driving Directions From Joliet Iron Works Park to Overhead Door Company of Joliet

Driving Directions From Knoch Knolls Nature Center to Overhead Door Company of Joliet

Driving Directions From Pilcher Park Nature Center to Overhead Door Company of Joliet

Driving Directions From Gaylord Building Historic Site to Overhead Door Company of Joliet

https://www.google.com/maps/dir/Dellwood+Park/Overhead+Door+Company+of+Joli 88.059683,14z/data=!3m1!4b1!4m14!4m13!1m5!1m1!1sunknown!2m2!1d-88.059683!2d41.5742712!1m5!1m1!1sChIJLWV\_oV9hDogRGyjUaaoTEjk!2m2!1d-88.106331!2d41.5069115!3e0

https://www.google.com/maps/dir/Knoch+Knolls+Nature+Center/Overhead+Door+Co 88.1412172,14z/data=!3m1!4b1!4m14!4m13!1m5!1m1!1sunknown!2m2!1d-88.1412172!2d41.7141117!1m5!1m1!1sChIJLWV\_oV9hDogRGyjUaaoTEjk!2m2!1d-88.106331!2d41.5069115!3e2

#### https://www.google.com/maps/dir/Fox+Museum/Overhead+Door+Company+of+Jolie 88.0548128,14z/data=!3m1!4b1!4m14!4m13!1m5!1m1!1sunknown!2m2!1d-88.0548128!2d41.5885338!1m5!1m1!1sChIJLWV\_oV9hDogRGyjUaaoTEjk!2m2!1d-88.106331!2d41.5069115!3e1

**Reviews for Overhead Door Company of Joliet** 

#### **Overhead Door Company of Joliet**

Image not found or type unknown Jim Chuporak

(5)

Received a notice the morning of telling me when to expect the men to come and put the door in. he was on time, answered all my questions, worked diligently in the cold. And did an absolutely awesome job. Everything was cleaned up, hauled away from the old door. I am extremely happy with the service I received from the first phone call I made through having the door put in. My wife and I are very, very happy with the door.

#### **Overhead Door Company of Joliet**

Image not found or type unknown Kelley Jansa

(5)

We used Middleton Door to upgrade our garage door. We had three different companies come out to quote the job and across the board Middleton was better. They were professional, had plenty of different options and priced appropriately. The door we ordered came with a small dent and they handled getting a new panel ordered and reinstalled very quickly.

#### **Overhead Door Company of Joliet**

Image not found or type unknown

Hector Melero

(5)

Had a really great experience with Middleton Overhead Doors. My door started to bow and after several attempts on me fixing it I just couldn't get it. I didn't want to pay on something I knew I could fix. Well, I gave up and they came out and made it look easy. I know what they are doing not to mention they called me before hand to confirm my appointment and they showed up at there scheduled appointment. I highly recommend Middleton Overhead Doors on any work that needs to be done

#### **Overhead Door Company of Joliet**

Image not found or type unknown

Andrea Nitsche

#### (4)

Scheduling was easy, job was done quickly. Little disappointed that they gave me a quote over email (which they confirmed was for labor and materials), but when they finished it was just over \$30 more. Not a huge deal, but when I asked why, I was told they gave me an approx cost and it depends on what is needed. I get that in general, however, they installed the door and I gave them my address and pics of the existing prior to getting a quote. I feel like they could have been more upfront with pricing. And just a heads up, it was pricey... Had them change the weather stripping, from ringing my doorbell to pulling out my driveway when done was literally 20 mins, cost was just over \$260 ?

#### **Overhead Door Company of Joliet**

Image not found or type unknown Owen McCarthy (5)

I called the office just by chance to see if there was an available opening for a service call to repair a busted spring. Unfortunately I didn't catch the name of the person who answere, but she couldn't have been more pleasant and polite. She was able to get a tech to my house in an hour. I believe the tech's name was Mike and he too was amazing. He quickly resolved my issue and even corrected a couple of things that he saw that weren't quite right. I would recommend to anyone and will definitely call on Middleton for any future needs. Thank you all for your great service.

Understanding Methods for Personalizing Door Panels View GBP

#### **Frequently Asked Questions**

What are the most common methods for personalizing garage door panels?

The most common methods include choosing different materials (like wood, steel, or aluminum), selecting custom colors or finishes, adding windows or decorative hardware, and incorporating unique designs or patterns through painting or overlays.

How can I incorporate my homes architectural style into personalized garage door panels?

You can match your garage door design with your home's architecture by selecting complementary materials and colors, choosing panel styles that reflect the era or style of your home (such as carriage house for traditional homes), and using decorative elements like wrought iron accents that align with existing design features.

Are there any technological options available for customizing garage door panels?

Yes, you can integrate smart technology such as app-controlled lighting within the panels, install LED lights in various patterns for a personalized aesthetic effect, and opt for smart glass panels that change opacity to enhance privacy while maintaining an elegant look.

What factors should I consider when deciding on personalized garage door panels?

Consider factors such as budget constraints, maintenance requirements of different materials (e.g., wood requires more upkeep than steel), climate impacts on material choice (resistance to corrosion in coastal areas), and how well the personalization will blend with your neighborhoods aesthetics if required.

Overhead Door Company of Joliet

Phone : +18157256077

City : Joliet

State : IL

Zip : 60436

Address : Unknown Address

#### Google Business Profile

Company Website : https://overheaddoorjoliet.com/garage-door-repair-romeoville.aspx

Sitemap

Privacy Policy

About Us